# Instructions for Taking a Placement Test for Japanese Classes

updated: 5/14/2018

**Use Google Chrome to take this test.** 

1. Go to http://ttbj-tsukuba.org/mt/index e.html



Read the detailed explanation about the test questions if you want.

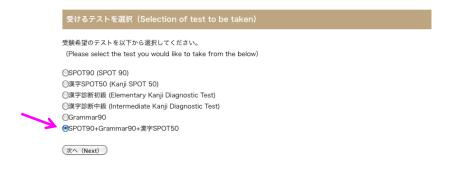
At the bottom of the page, you will see the icon below. Click the icon.



## 2. User Policy

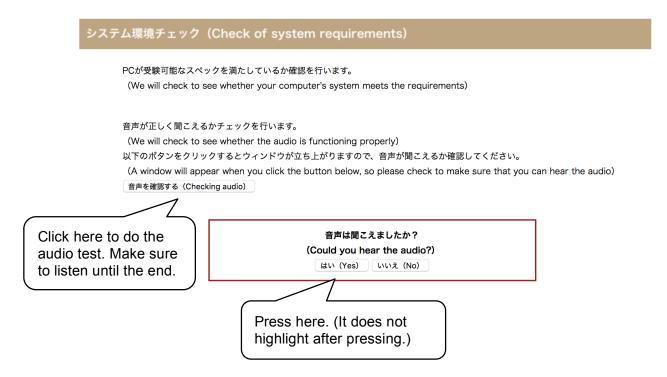
Read the User policy and check the three boxes next to □□同意します (Agree) and then click 受験を申し込む (apply for the test)

3. Choose SPOT 90+Grammar90+漢字 SPOT50 for "Selection of test to be taken"

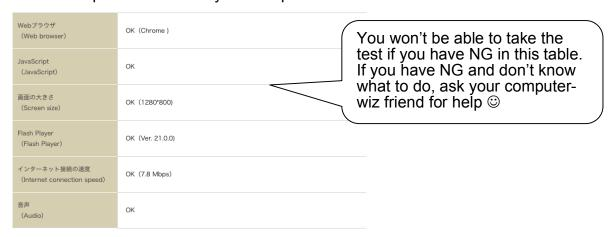


Then Click 次へ (next).

### 4. Check the system requirements



### Read the explanation about system requirements.



After you pass the system requirement check, go to the next page.

#### 5. Your information:

Follow the instructions and enter your name and email address in the boxes. After you confirm that you entered your name and email address correctly on the following page, you can apply for the test.

6. After you submit the application

You will receive 【TTBJ】受験手続き完了メール from TTBJ プロジェクトチーム. [ttbj-notify@ttbj.jp]. If you don't receive an e-mail within five minutes, check your junk mail folder or "spam.ucsd.edu".

- 7. Go to <a href="http://ttbj1.cegloc.tsukuba.ac.jp/">http://ttbj1.cegloc.tsukuba.ac.jp/</a> and take the test using log-in ID(ログインID) and password (パスワード) given in the e-mail.
- 8. After taking the test

You will receive 【TTBJ】受験手完了メール from TTBJ プロジェクトチーム [ttbj-notify@ttbj.jp] and can check your results. If you don't receive an e-mail, check your junk mail folder.

9. Download your test results and change the file name.

# 筑波日本語テスト集TTBJ



The file name that you receive is "Score\_report.pdf." Add your last name and first name to the file name, and change the file name to "Your last name\_Your first name\_Score\_report.pdf." (e.g. Smith\_John\_Score\_report.pdf)

Please DO NOT FORGET to do this.

On the next page, there are instructions on how you can submit your test results. Read the instructions carefully, and follow the steps. You MUST submit your test results to be reviewed by Japanese lecturers. Just taking a test does not meet the requirement, and you will not be placed in any class.

10. Submit your Test Results through Google Form You must fill out the Google Form and submit your score report attaching the PDF file on question 6. If you lack any of these steps, your status on the placement test will be incomplete and will not be reviewed by lecturers.

- Go to Google Form https://goo.gl/forms/W6uJ3H2CQmbPFV0S2
- Answer all questions. Do not forget to attach your score report on question 6.

.

Once you submit your test scores and score report on Google Form, you are all set.

One of the Japanese lecturers will contact you. If you do not hear back for more than one week, please contact the Japanese Studies program coordinator,

Ms. Kumi Obayashi-Ward at japan@ucsd.edu